

# Minimum Cost Deployment of Radio and Transport Resources in Centralized Radio Architectures

F. Tonini<sup>1</sup>, M. Fiorani<sup>2</sup>, M. Furdek<sup>2</sup>, L. Wosinska<sup>2</sup>, C. Raffaelli<sup>1</sup>, <u>P. Monti<sup>2</sup></u> <sup>1</sup>University of Bologna, Italy <sup>2</sup>KTH Royal Institute of Technology, Sweden



International Conference on Computing, Networking and Communications (ICNC) Kauai, Hawaii, USA, Feb. 15-18, 2016

#### Outline



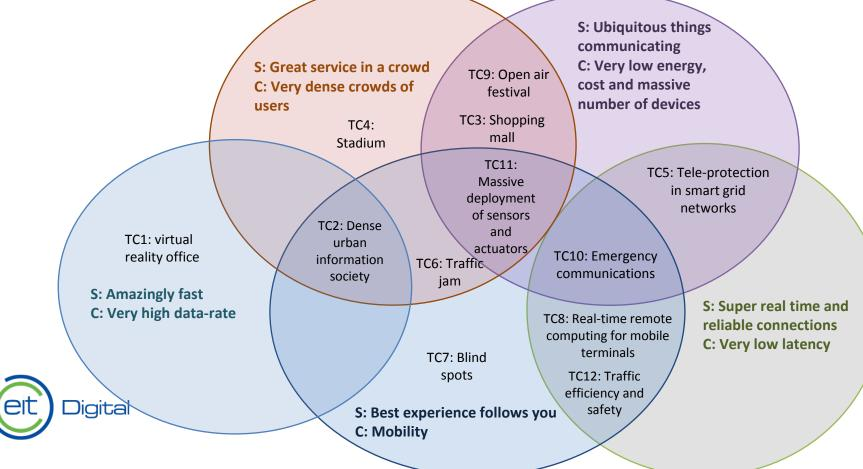
- Capacity to indoor users in a 5G scenario
- Centralized Radio Architectures (CRA)
- Deployment strategies for CRA
- Results
- Conclusions



Acknowledgments: European Institute of Technology (EIT) Digital project EXAM ("Energy efficient Xhaul and M2M")

#### 5G wireless paradigm

- EU FP7 METIS 2020 project<sup>1</sup> defined 5G in terms of scenarios (S)
- Each scenario introduces a challenge (C) and multiple test cases (TC)



<sup>&</sup>lt;sup>1</sup>METIS deliverable D1.1, "Scenarios, requirements and KPIs for 5G mobile and wireless system", April, 2013.

#### Broadband capacity to indoor users

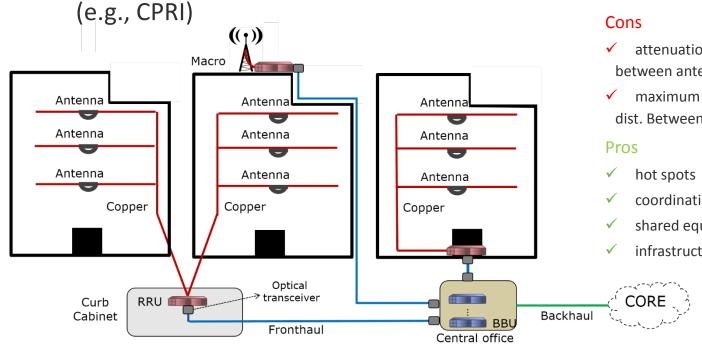
- Data traffic is expected to reach 24.3 Exabytes/month by 2019 with 70% of this traffic originating from indoor users
- Alternatives:
  - macro densification:
    - ✓ wall attenuation and high costs
  - heterogeneous networks: layer of (pico) cells in addition to MBS
    - no coordination and high interference
- Centralized Radio Architectures (CRA)<sup>1</sup>
  - some of the BS physical layer radio functionalities decoupled from the BS site and aggregated in selected locations
    - benefits indoor radio (hot spots)
    - provide coordination (reduced interference)



<sup>1</sup>Connecting the dots: small cells shape up for high performance indoor radio", Ericsson Review, December 2014.

#### Centralized Radio Architecture (CRA)

- Three main blocks:
  - antenna: compact, cover large area (100s m<sup>2</sup>)
  - remote radio unit (RRU): digital signal proc. radio signal, connected to up to k antenna via Cat 5/6/7 copper cables
  - baseband unit (BBU): digital baseband processing (interf mng, cell coord)
- The fronthaul data are transmitted using either A-RoF or D-RoF technology

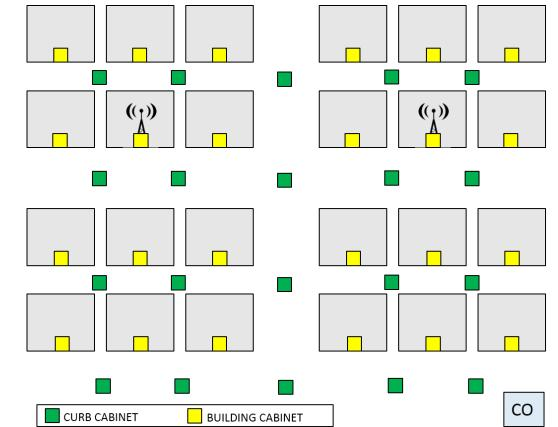


- attenuation over copper limits max dist. between antenna and RRU
- maximum latency in fronthaul links limit dist. Between RRU-BBU
- coordination
- shared equipment
- infrastructure reuse

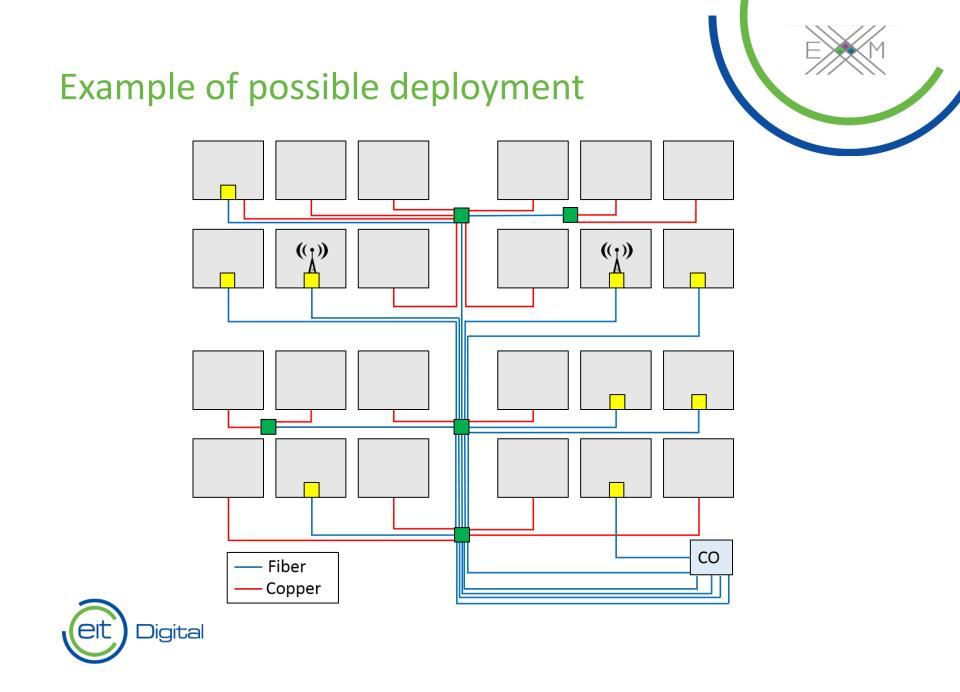
## **Problem description**

- Green field scenario
- Given
  - ✓ building/duct layout
  - ✓ antenna # and loc.
  - ✓ possible RRU location
  - ✓ possible CO location
- RRU placement s.t.
  - min network equipment
  - min location to activate (min power supply and cooling)









#### **Problem formulation**



• The minimum cost deployment of a CRA can be formally modelled via an ILP formulation with the following:

$$\checkmark$$
 objective function:  $Minimize \ \alpha \cdot \sum_{i \in R} r_i + \beta \cdot \sum_{i \in R} z_i$ 

✓ constraints:

$$\sum_{i \in R} C_{ij} m_{ij} = 1, \forall j \in A$$

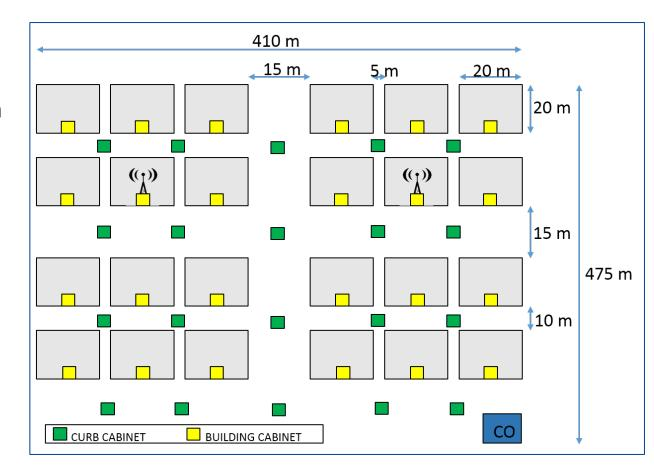
$$k \cdot r_i \geq \sum_{j \in A} C_{ij} m_{ij}, \forall i \in R$$



 $M \cdot z_i \geq r_i, \forall i \in R$ 

#### Case study

- E
- Manhattan street model, with building arranged in blocks
- 25 blocks organized in a 5 × 5 matrix, single block 6 buildings in a 6 × 2 matrix
- Total size 410x475 [m]
- Buildings 20x20 [m]
- Number of floors in each building = U{1,12}
- 1 antenna for each floor
- Cat 6 copper cable for antenna-RRU link
- Dedicated multimodal fiber for RRU-BBU link
- 2 Macro base stations
- *k*=8
- BBU unit 6 ports



#### **Benchmarking strategies**



• Radio-over-fiber To the Building (RTB):

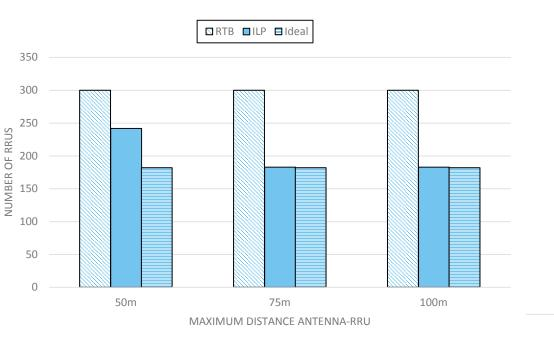
✓ RRUs only inside buildings: no RRU sharing

✓ Fiber need to reach every building

• **Ideal**: theoretical minimum number of RRUs and BBUs required to cover the area (i.e., without any limitation on the length of the copper links)



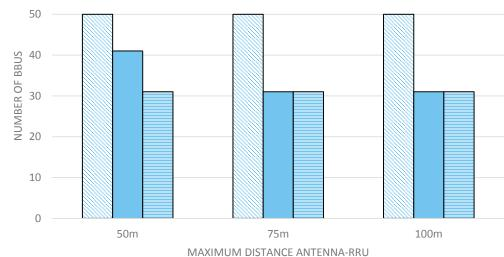
## Amount of radio equipment





- Number of RRUs and BBUs required to cover the area very close to Ideal approach
- Almost 50% less than RTB

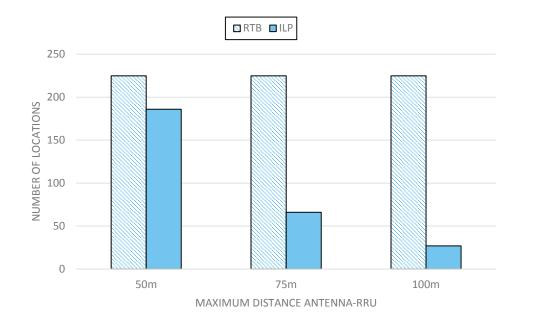
⊠RTB ∎ILP ∎Ideal





# Number of active location and fiber length





2

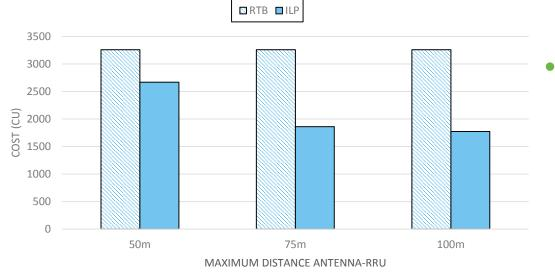
Digital

- Significant reduction in # of active location
- Less (fiber) cables to be deployed

Algorithm	Copper cable (km)	Fiber cable (km)
ILP 50m	45.1	106.4
ILP 75m	82.0	79.9
ILP 100m	102.3	80.3
RTB	34.9	132.0

#### Infrastructure cost





# Cost reduction of almost 50%

Component	Normalized cost (CU)
SFP+	1
RRU	3.75
BBU	15
Cabinet	2.75
Copper cable (Cat. 6) (km)	1
Fiber cable (MMF) (km)	1



#### Conclusions



 Proposed a deployment strategy for mobile networks based on the CRA concept where the objective is cost minimization

• Provided an ILP formulation aimed at minimizing both the number of RRUs and the number of active sites in which RRUs are placed in a residential area

- The strategy is capable of significantly reducing the total network cost w.r.t. conventional deployment approach based on RoF to the building (RTB approach)
- Need to develop a heuristic algorithm able to scale to larger deployment scenarios



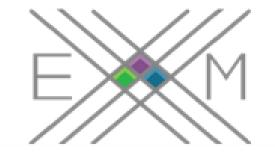
#### References



- M. Fiorani, S. Tombaz, F. Farias, L. Wosinska, P. Monti, "Joint Design of Radio and Transport for Green Residential Access Networks." IEEE Journal on Selected Areas in Communications (JSAC), special Issue on Energy-Efficient Techniques for 5G Wireless Communication Systems, to appear, 2016
- P. Öhlén, B. Skubic, A. Rostami, Z. Ghebretensaé, J. Mårtensson, K. Wang, M. Fiorani, P. Monti, L. Wosinska, "Data Plane and Control Architectures for 5G Transport Networks," IEEE/OSA Journal of Lightwave Technology, to appear, 2016
- M. Fiorani, B. Skubic, J. Mårtensson, L. Valcarenghi, P. Castoldi, L. Wosinska, P. Monti, "On the Design of 5G Transport Networks," Springer Photonic Network Communications (PNET) Journal, Vol. 30, No. 3, pp. 403-415, December, 2015
- 1Connecting the dots: small cells shape up for high performance indoor radio", Ericsson Review, December 2014.
- METIS deliverable D1.1, "Scenarios, requirements and KPIs for 5G mobile and wireless system", April, 2013







# Minimum Cost Deployment of Radio and Transport Resources in Centralized Radio Architectures



Paolo Monti: pmonti@kth.se